



CLEAF

thermo structured surfaces

YOSEMITE HAS BEEN DESIGNED TO CAPTURE THE MOVEMENT OF THE WOODGRAIN THROUGH THIS SPECIFIC MANUFACTURING PROCESS WHICH ALLOWS THE SURFACE TO FEEL SMOOTH AND POLISHED, WHILE STILL LOOKING DISTINCTLY TRIDIMENSIONAL.



• yosemite


PANELS | DOORS | ABS EDGING

www.cleaf.com.au


yosemite

CLEAF


thermo structured surfaces




S014 AQUAMARINE



S015 LIGHT CARBON




S013 OLD JACK



S012 BURNET



S011 MILKSHAKE



U129 NERO

*Colours may vary from the photographs depicted in this brochure.
We recommend to make your final selection from a real CLEAF sample.*

DISTRIBUTORS

NSW

Nover Pty Ltd
19 Wonderland Drive, Eastern Creek
NSW 2766
T: 1300 668 371 F: 1300 668 372
www.nover.com.au

SA

VP Surface Solutions
27 Nylex Ave, Salisbury South
SA 5106
T: (08) 8281 3444 F: (08) 8281 3184
www.veneerpanels.com.au

QLD

Nover Pty Ltd
98 Freight St, Lytton
QLD 4178
T: 1300 599 057 F: 1300 599 347
www.nover.com.au

WA

JH Wilberforce Pty Ltd
270 Beringarra Ave [cnr Marshall Rd] Malaga
WA 6090
T: (08) 9340 6222 F: (08) 9340 6262
www.jhwillberforce.com.au

www.cleaf.com.au